# Modular/anechoic cages





## **Self-standing modular Faraday cage**

Superior screening of RF signals, e.g. for R&D, TEMPEST and Testing purposes.

The modular Faraday cage is designed to meet or even exceed the vast majority of shielding requirements. The system is constructed of shielded modular panels, available in either standard-sized or custom-designed panels to meet exacting specifications in government, industry, research and development, university or hospital use. The system is completely self-standing (independent of the host building).

The modular panels can be shipped and assembled by the customer or under supervision of our engineers, anywhere in the world.

## **Applications**

- RF measurements
- EMC test labs
- Wireless product testing
- Server rooms
- TEMPEST / Sensitive information protection
- HEMP & EMP protection
- Neuroscience laboratories
- Cellular communication devices
- Immunity & emission test chambers
- Anechoic chambers

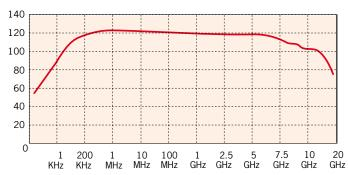




### High shielding performance

The shielded enclosure consists of shielding panels made of 2mm MuFerro steel; the panels are galvanized which gives the enclosure excellent resistance to corrosion. Amucor 6800 gaskets between the panels help to maintain shielding attenuation. The modular shielding does not contain any wooden parts that could be adversely affected by variations in temperature or moisture. The panels provide high shielding effectiveness, maintain electrical continuity, and are corrosion resistant. This results in high levels of attenuation without deterioration.

### Shielding performance (dB)



## Smooth exterior, functional interior

The panels are bolted together along their edges on the inside, leaving a smooth exterior. Lighting, bus bar and furnishings can be mounted directly on the bendings of the panel interiors. Versions for direct attachment of ferrite and RF pyramidal absorbers can also be supplied. to create an echo-free (anechoic) test chamber.



# Modular/anechoic cages

High performance in a wide frequency range



- Self-standing construction
- High shielding performance without deterioration
- Easy to mount with local skilled workers
- Easy to modify, enlarge or reinstall
- Many sizes from stock, specials within a few weeks
- Optionally supplied as a kit for assembly by the user
- Optionally with 10 years guarantee & maintenance

#### **Options**

All options listed directly below can be customized, e.g. with an automatic sliding door, double leaf door, customized shielded ventilation panels, different dimensions, etc.

- Shielded honeycomb ventilation panels
- Shielded doors
- Shielded water piping and gases
- Lightweight version
- Entry panel fitted with:
  - Power filters, single +N or three phase +N (specify amps, voltage and frequency)
  - Feed through signal filters
  - Wave guides for passage of fiber-optic cables
  - Feed trough penetration (e.g. SMA or BNC connector
  - Grounding bolt

#### Standard door dimensions

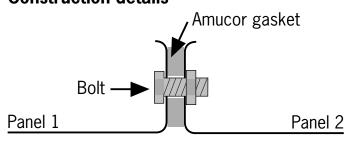
Dimensions (mm)		
Shielded Doors		
880 x 2100		
1000 x 2100		
1600 x 2100		
4000 x 6000		
Custom sized		


For more information concerning our doors see page 52

## Easy modification

The modular Faraday cage can be modified, enlarged or reinstalled very easily with conventional hand power tools. Corner panels are identical to the intermediate joints, and have reliable shielding attenuation equal to that of the rest of the enclosure. Examples of panel joints are shown below.

#### **Construction details**





### **Anechoic chambers**

Our anechoic chambers are constructed as shielded rooms. All over the walls and the ceiling, absorbing materials and/or ferrite tiles are attached.

The anechoic chambers show superb shielding performance and are mainly applied in EM emission testing according to commercial and military standards. The anechoic chambers are used to perform compliant radiated immunity tests in accordance to EMC-standards such as IEC / EN 61000-4-3.

They provide a full compliance immunity test site for the frequency range of 30 to 1000 MHz. Also suitable for future free space emission test, pr EN 50147-3. We also build open area test sites.

## Standard cage dimensions

Lenght (mm)	Width (mm)	Height (mm)	
1090	1170	2315 / 2800 / 3405	
1090	2260	2315 / 2800 / 3405	
2180	2260	2315 / 2800 / 3405	
3270	2260	2315 / 2800 / 3405	
3270	3350	2315 / 2800 / 3405	
4360	2260	2315 / 2800 / 3405	
4360	4440	2315 / 2800 / 3405	
5450	5530	2315 / 2800 / 3405	
Custom sizes			

